### **WONDERFLOOR**



Disclaimer - Images are for illustration purpose only, actual shade may vary in shade and appearance

### **WONDERFLOOR**














R















**GDP** 

## WONDERFLOOR













®
















## WONDERFLOOR













ß

















# WONDERFLOOR











®

















**GDP** 

### **WONDERFLOOR**












®















### **WONDERFLOOR**




























## WONDERFLOOR





559402



®

559403



559404



**WONDERFLOOR** - The world-class vinyl flooring is a quality product from RMG Polyvinyl India Limited, an ISO 9001:2015 systems certified company. We are the largest manufacturer & exporter of PVC floor coverings, film, sheeting and artificial leather. We manufacture a wide range of vinyl flooring in state-of-the art plant & machinery equipped with latest technology and optimum quality control. Wonderfloor has a wide sales distribution network across India.

**GDP RANGE** - (Gemini Designer Print) is one of the most popular products among Wonderfloor flooring. The GDP range is a beautiful collection of printed designs and shades capturing select Indian and International trends and styles. The range includes wooden textures, marbles, stones, traditional designs, geometric designs and a lot more. GDP lends every room a lively, refreshing look - be it the living room, the bedroom or the puja room.

### PERFORMANCE CHARACTERISTICS

CHARACTERISTICS	GDP
ТҮРЕ	ROLL
THICKNESS (mm)	0.65
ROLL WIDTH (mtr)	1.50 and 2.0
ROLL LENGTH (mtr)	30
SURFACE TEXTURE	CLASSIC MAT
PACKAGING; ONE ROLL	60.00 Sqm (2.0 Mts width)
	45.00 Sqm (1.5 Mts width)

#### **RECOMMENDATION FOR INSTALLATION**

Wonderfloor sheet must be allowed to relax for 24 hours in room temperature between 18°C and 27°C prior to installation. Vinyl rolls are suitable for laying on any surface such as concrete, steel wooden floors etc. provided the sub-floor is even, hard and dry. Damp floors should be dried before the commencement of laying. Before installation, the base floor must be thoroughly clean, dry and free from grease & grit. Wonderfloor recommends use of Fevicol SR 998, Fevicol SR 505 or any other equivalent rubber/acrylic/water based adhesive of similar type.

#### MAINTENANCE

Do's: • After laying of flooring, the surface should be cleaned daily with damp mop and weekly or fortnightly with soap solution • Prevent point load indentation by covering your furniture legs with rubber stopper caps • To remove stubborn stains, rub the affected area immediately with a soft coir brush or fine steel wool soaked in a warm soap solution • Scuff marks on the floor can be removed with little application of diesel • Use door coir or suitable mats to minimize accumulation of dust on Wonderfloor vinyl flooring • Use water to remove any chemical spill on flooring.

Don'ts: • Do not use any strong detergent, harsh cleaning agent or dry steel wool • Throwing of lighted cigarette butts or match sticks on the floor should be avoided as it could lead to burn marks on the floor • Do not drag any heavy object or furniture on the flooring to avoid scratches on the floor.

For institutional/bulk enquiries, please e-mail : mkt@rmgpoly.com or call : +91 9015313059 (Available between 10am-6:30pm) For export enquiries, please e-mail : info@rmgpoly.com or call : +91 9873138885

### RMG POLYVINYL INDIA LIMITED

WONDERFLOOR is the registered Trade Mark of RMG Polyvinyl India Limited



